


Stockholm, February 8

Favorable Business Cycle, New Business Models, Good Cost/Capacity Control gave improved result

SAS Group	October-December		January-December		
MSEK	2006	Change	2006	Change	
Revenues	15 157	+665	60 777	+5 276	
> EBITDAR	2 009	+679	6 616	+936	
> EBIT	644	+565	1 273	+596	
EBT bef non-recurring items	735	+507	1 279	+1 165	
EBT including discontinued operations	4 787	+4 214	4 936	+4 518	
				545	

\*



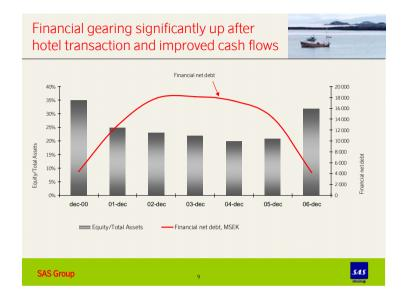





SAS Sverige strongest performer in SAS Scandinavian Airlines									
Jan-Dec in MSEK	SAS Braathens		SAS Danmark		SAS Sverige		SAS International		
<ul> <li>Revenues</li> <li>EBITDAR</li> <li>EBT bef nonrec.</li> </ul>	12 579 1 413 404	<b>2,6%</b> -339 -226		+636	12	2 <b>73</b> 2 <b>00</b> 504	+829		
Result drivers									
Business Model	usiness Model Cost reductions								
<ul> <li>Businss Cycle</li> </ul>	,	Capaci	ty focus						
SAS Group			7						SAS Silbas

Strongest result improv SAS Scandinavian Airlir	*	-		
MSEK	2006	Oct-Dec Change	2006	Jan-Dec <b>Change</b>
<ul> <li>SAS Scandinavian Airlines</li> <li>SAS Individually Branded Airlines</li> <li>SAS Aviation Services</li> <li>Group eliminations, other</li> </ul>	743 -5 -35 32	+619 +132 -225 -19	1 252 241 -111 -103	+1 626 -23 -744 +306
EBT bef nonrecurring items	735	+507	1 279	+1 165
Non-reccuring and gains Capital gains Restructuring costs Impairment losses Other non recurring items	+ 4 277 - 32 - 146 - 47		+ 4 324 - 337 - 146 - 184	
SAS Group	6			<b>SAS</b>

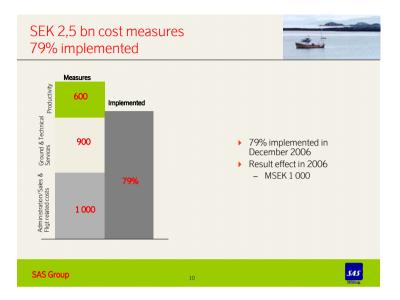
Result in SAS Indiv Airlines and Aviatio			-	
2006	Negative Result	Positve Result	Better vs Last Year	
▶ Spanair	0		7	
▶ Widerøe	0		*	
▶ Blue1		0	X	
▶ airBaltic	0		1	
SAS Aviation Services ▶ SGS	0		<b>N</b>	
▶ STS	ĕ	0	I	
SAS Cargo	0		*	
SAS Group	8			.545 Stilling





SAS

Mats Jansson President & CEO





## My current reflections: Necessary next steps



**S**45

- We need a much clearer and distinct concept and customer offering (Business and Leisure)
- We need to continue to rationalize
- We need to grow
- We need to make a clearer definition of roles
- We need to reach return targets to satisfy
  - Shareholders
  - Future investments
  - Independence

SAS Group



13

